## Religious School Enrollment in Pakistan A Look at the Data

Tahir Andrabi<sup>1</sup>

Pomona College

#### **Jishnu Das**

The World Bank

#### Asim Ijaz Khwaja

Harvard University

#### **Tristan Zajonc**

Harvard University

#### **This Version : Revised December 2005**

#### Abstract

Prominent policy reports and articles in the media suggest that enrollment in Pakistani religious schools, commonly known as madrassas, is *high* and *increasing*. Given the importance placed on the subject by policy makers in Pakistan and those internationally, it is troubling that none of the reports and articles reviewed based their analysis on publicly available data or established statistical methodologies. This paper uses published data sources and a census of schooling choice to show that existing estimates are inflated by an order of magnitude. Madrassas account for less than 1 percent of all enrollment in the country and there is no evidence of a dramatic increase in recent years. The educational landscape in Pakistan has changed substantially in the last decade, but this is due to an explosion in private schools, an important fact that has been left out of the debate on Pakistani education. Moreover, when we look at school choice, we find that no one explanation fits the data. While most existing theories of madrassa enrollment are based on household attributes (for instance, a preference for religious schooling or the household's access to other schooling options) the data shows that among households with at least one child enrolled in a madrassa, 75 percent send their second (and/or third) child to a public or private school or both. Widely promoted theories simply do not explain this substantial variation within households.

<sup>&</sup>lt;sup>1</sup> Corresponding Author: Tahir Andrabi (<u>tandrabi@pomona.edu</u>). This study would not have been possible without the enthusiasm and continuous support we received from Tara Vishwanath. Charles Griffin first encouraged us to look at the data. We thank Veena Das, Shehla Andrabi, Sehr Jalal, Ritva Reinikka and Carolina Sanchez for their encouragement and to Hedy Sladovich for her excellent editorial suggestions. The paper has also benefited from comments by Ismail Radwan, Naveeda Khan, Shahzad Sharjeel and Shanta Devarajan. The research department of the World Bank provided funding for this study through the Knowledge for Change trust fund. The findings, interpretations and conclusions expressed in this paper are those of the authors and do not necessarily represent the views of the World Bank, its Executive Directors, or the governments they represent. Working papers describe research in progress by the authors and are published to elicit comments and to further debate.

#### 1. Introduction

In recent years, policy makers have expressed growing concern about Pakistan's religious schools, commonly known as madrassas.<sup>2</sup> These concerns have been fueled considerably by reports and articles in the popular press that madrassa enrollment is *high* and *increasing*. The "rise" is generally attributed to either an increasing preference for religious schooling among families or the lack of other viable schooling options for the household (Burki 2001, Singer 2001). Yet while these theories and the underlying claim that enrollment is high and increasing have widespread currency, none of the reports and articles reviewed base their analysis on publicly available data-sources or established statistical methodologies. Given the importance placed on the subject by policy makers in Pakistan and those internationally, it is troubling that the basic theories and underlying facts remain unconfirmed.

This paper uses established data sources as well as data collected by the authors for a broader study on education enrollment in Pakistan to examine the size and importance of the religious education sector in Pakistan. Methodologically, this paper analyzes madrassa enrollment in a school choice framework well known to empirical economists dealing with issues of poverty and school quality in developing countries. This approach allows us to evaluate various popularly proposed theories of how madrassas fit in the overall educational decision of households.

Our findings differ by an order of magnitude from those reported by and in the media. The madrassa sector is small compared to educational options such as public and private schooling accounting for less than one percent of overall enrollment in the country. Even in the districts that border Afghanistan where madrassa enrollment is the highest in the country, it is less than 7.5 percent of all enrolled children. Furthermore, we find no evidence of a dramatic increase in madrassa enrollment in recent years. The share of madrassas in total enrollment declined before 1975 and has increased slowly since then. Since 2001 total enrollment in madrassas remained constant in some districts and increased in others. When we look at school choice, explanations for madrassa enrollment based on household attributes such as religiosity appear inadequate. Even among the less than 1 percent of families who have children enrolled in madrassas, more than 75 percent send their other children to private and public schools.

The only publicly available sources of data to document patterns of enrollment and available educational options for Pakistani families are household-based surveys. These are the

<sup>&</sup>lt;sup>2</sup> See for example President Bush's remarks on June 24, 2003, President Musharraf's remarks on February 2002, Colin Powell's on March 11, 2004, Hillary Clinton on February 24, 2004 and the 9-11 Commission Report.

official 1998 Census of Population (Government of Pakistan)<sup>3</sup>, the 1991, 1998, and 2001 rounds of the Pakistan Integrated Household Survey<sup>4</sup>, and a 2003 census of schooling choice conducted by our research team. The fact that three sources use different definitions of madrassa enrollment, and were collected at different times by individuals with very different institutional affiliations provides independent verification of enrollment estimates and allows us to determine the sensitivity of our results.

These data sources show that around 200,000 children were enrolled full-time in madrassas before 2001. Since 2001, our school census suggests that these numbers may have increased somewhat, although the experience varies across districts. To put this number in context, total primary enrollment (grades 1-5) in public and private schools stood at 17.4 million in 2003 (Government of Pakistan, Ministry of Finance, 2003). The choice of madrassa schooling viewed as either the percentage of eligible children or the percentage of enrolled children is statistically insignificant for the average Pakistani household. Enrollment in madrassas accounts for approximately 0.3 percent of all children between the ages of five and nineteen. Given that the overall enrollment rate for this age-group is roughly 42 percent, this represents less than 0.7 percent of all enrolled children, an order of magnitude less than the 33 percent cited by the International Crisis Group report (2002) or the 1.5 million students enrolled reported by the Washington Post in July 2002.<sup>5</sup>

The significant differences across regions and trends over time help us understand average madrassa enrollment. In terms of proportions of the enrolled population, the top 10 ten districts out of a total of 101, lie in the so-called "Pashtun" belt on the western border of Afghanistan. Outside the Pashtun belt, madrassa enrollment is thinly, but evenly, spread across the rest of the country. Madrassa enrollment declined from 1940 to 1980 but increased during the religion-based resistance to the invasion of Afghanistan by the Soviets in 1979. The largest jump in madrassa enrollment is for the cohort aged 10 in the period 1989-93—coinciding with the withdrawal of the Soviet Union and the rise of the Taliban.

Outside the "Pashtun" belt, the distribution of madrassa enrollment at the level of the village is spread evenly with most variation within rather than between villages. Among the

<sup>&</sup>lt;sup>3</sup> This is complemented with the census of private schools carried out by the Federal Bureau of Statistics in 2000 to provide statistics for private versus public enrollment.

<sup>&</sup>lt;sup>4</sup>The PIHS is the equivalent of the widely used Living Standard Measurement Surveys (LSMS) implemented in various countries. See <u>http://www.worldbank.org/lsms</u> for extensive notes on the 1991 PIHS. See also <u>www.statpak.gov.pk</u> for information on the census and the Federal Bureau of Statistics data.

<sup>&</sup>lt;sup>5</sup> As is discussed later, the International Crisis Group recently retracted its widely cited estimate of 33 percent after a reviewing a draft of this paper.

households covered by our 2003 census, we find the same pattern. The prevailing hypothesis that households do not have other schooling options and thus send their children to religious schools, or that households are religiously minded and thus choose madrassas over private and public schools is not supported by the data.

We looked at households with at least two enrolled children where one child attends a madrassa. Such households are small in number, accounting for less than 1 percent of the sample. Among these households, *less than 25 percent* send *all* their children to madrassas; in contrast, 50 percent send their children to both madrassas and public schools and another 27 percent use the private school option. This "stylized fact" requires a theory of variation between *children* rather than households to explain such enrollment.<sup>6</sup> Widely promoted theories of madrassa enrollment based on household-level attributes such as income or religiosity and village-level characteristics such as alternative schooling options, simply do not explain the substantial variation within households.

Our data is not extensive enough to answer the important question of what explains enrollment in madrassas either. Instead we offer suggestive evidence for the various hypotheses forwarded in the literature on factors that may lead to enrollment in a madrassa. Although we find that the Afghan war during the eighties had an impact on madrassa enrollment, our ability to predict madrassa enrollment using multivariate regressions is poor. There is weak evidence to support the hypothesis that poorer and less-educated families are more likely to send a child to a madrassa, and somewhat stronger findings that poor children in settlements without a school use madrassas more often. While only limited analysis is possible given the data, we find no evidence for explanations based on household preferences such as religiosity.

Finally, getting the madrassa enrollment numbers right has serious policy implications beyond the debate on national security. How madrassa enrollment compares to enrollment in public and private schools matters greatly for design of educational reform and allocation of scarce budgetary resources. Public schools run by the government enrolled between 16 and 17 *million* children in 1998 (Census of Pakistan, 1998); mainstream private schools enrolled almost one-third as many, at 6 million in 2000 (Federal Bureau of Statistics, Survey of Private Educational Institutes in Pakistan, 2000). That means there are *38* times as many children in

<sup>&</sup>lt;sup>6</sup> One such theory, familiar to historians of religious schooling in European countries, is primogeniture (inheritance of the first-born of the parent's wealth), which often led to secular education for the first-born and careers in the church for younger siblings. Other explanations could be differences between siblings in terms of their abilities, gender, or health (for instance, disabled children may be more likely to be enrolled in madrassas).

private and *104* times as many in government schools compared to madrassas. Our findings should make one question the wisdom of any aid or reform package that focuses on a segment of the schooling system that is not used by the vast majority of the Pakistani children. From an educational or a parental choice perspective, the larger policy concern clearly is about improving access to quality education for the bulk of the Pakistani population.

The remainder of the paper is structured as follows. Section 2 summarizes recent literature (including the popular press) on the extent and penetration of madrassa enrollment. Section 3 uses existing data sources as well as our own survey to provide a comprehensive picture of madrassa enrollment. Section 4 looks at geographical variation in madrassa enrollment and trends over time. Section 5 and 6 examines variation across households and comments on the consistency of the data with some hypothesis that have been advanced by other authors. Section 7 concludes.

#### 2. What do Reports and the Popular Press Say?

We looked at three different types of articles and reports: articles in mainstream American and international newspapers<sup>7</sup>; reports and articles by American and international scholars affiliated with international think tanks, institutes, and the government (including the 9-11 Commission Report)<sup>8</sup>; and studies by Pakistani scholars working in Pakistan and abroad.<sup>9</sup>

Reported enrollment figures in newspapers vary widely from 500,000 to 1.7 million children. Most newspapers do not benchmark their reported estimates with the percentage of children enrolled in schools. When reported, the proportions also vary dramatically--from 10 percent of all Pakistani students (reported by the Los Angeles Times April 2003) to 33 percent (The Times August 2002 reporting of the aforementioned International Crisis Group report) . Importantly, the sources for *all* these reports and articles are either newspaper accounts of police estimates or interviews with policymakers. We have yet to find a single article that tries to validate these numbers using established data sources.

<sup>&</sup>lt;sup>7</sup> We searched 10 major newspapers using FACTIVA® in June 2004 for articles published in the past three years that mention "madrassas." Table A1 in the appendix shows the range of figures and their underlying sources for the 44 articles foundNewspapers searched include the Boston Globe, Chicago Tribune, Financial Times, The Guardian (U.K.), ,The Independent (London), Los Angeles Times, The New York Times, The Philadelphia Inquirer, The Times (London) and The Washington Post for at least 3 occurrences of the word "madrassa" (spelled in different ways) from January 2001 to June 2004.

<sup>&</sup>lt;sup>8</sup> See for example Stern (2000), Singer (2001), International Crisis Group (2002).

<sup>&</sup>lt;sup>9</sup> See Rahman (2004), Rashid (2000) Zaman (2002)

The 9-11 Commission Report adopted the same methodology of interviews and reporting numbers based on secondary sources. We quote in full the passage relating to madrassas:

"Pakistan's endemic poverty, widespread corruption, and often ineffective government create opportunities for Islamist recruitment. Poor education is a particular concern. Millions of families, especially those with little money, send their children to religious schools, or madrassahs. Many of these schools are the only opportunity available for an education, but some have been used as incubators for violent extremism. According to a Karachi's police commander, there are 859 madrassahs teaching more than 200,000 youngsters in his city alone." (Section 12.2).

This report provides only a footnote quoting an interview with a police commander and does not attempt to validate the numbers provided. Moreover, even the secondary sources referred to in the report do not base their estimates on published data sources.

The views from the academic world have been more nuanced and many have provided valuable descriptions of the madrassa and the general Islamic learning environment<sup>10</sup>. Nevertheless, when talking about madrassa numbers the academic accounts also cite secondary sources without providing any serious verification. Stern (2000) refers to the estimated 40,000 to 50,000 madrassas " and Singer (2001) claims that "...there are as many as 45,000 such schools within Pakistan..." without identifying any verifiable source." In Zaman (2002) and Rahman (2004), the number of madrassa students and establishments is sourced from newspaper articles in Pakistan (The Dawn, 22 May 2002 and 16 January 2003 respectively). The newspaper articles in turn quote a police press release, where again the raw data is not available for verification. Similarly, Ahmed Rashid in his best-selling book on the Taliban (2000) states "...*in 1988 there were 8,000 madrassa and 25,000 unregistered ones, educating over half a million students.*" and cites as a source some unspecified intelligence report presented to the cabinet in 1992.<sup>11</sup>

<sup>&</sup>lt;sup>10</sup> Zaman (2004) is a detailed and insightful account of the evolution of the role of the *ulama* in South Asia. Stern (2000) provides vivid psychological insights on extremism in her case studies and Rahman (2004) provides a good overview of the Pakistani educational system.

<sup>&</sup>lt;sup>11</sup> Dalrymple (2005) in his review article on religious education in Islam refers to an earlier draft of this paper and acknowledges the fact that there is considerable disagreement about madrassa numbers. He is also skeptical of simple theories relating madrassas to terrorism and religiosity. However, he does not recognize the large size of the government sector --more than 18 million enrollment--or the fast growing mainstream private sector-- more than 6 million. He refers to madrassa enrollment of 800,000, which at roughly 3% of the total is a far cry from being the "parallel system of education" that he claims it to be.

Finally, the newspaper articles and reports also attempted to explain the reasons behind the popularity of madrassas. The final column in Table A1 describes the main reasons advanced in the newspaper articles. Of these, one of the most popular cause and effect arguments is the "failed-state" advanced by Singer (2001). According to this argument, the rise of madrassas is linked to the poor Pakistani public school system:

"The reason for the madrassas new centrality stems from the weakening of the Pakistani state...the madrassas became immensely popular by targeting the lower class and refugee populations, whom the Pakistani state has failed to provide proper access to education." (Singer, 2001)

This kind of coverage has fostered two conclusions: madrassa enrollment rates are high and increasing, and the popularity of madrassas should be understood as a response by the poor to the government's inability to provide public education and social welfare. Where is the evidence?

#### 3. The Data About Madrassa Enrollment

We examine three important questions related to madrassa enrollment: the number and fraction of children (both school-aged and enrolled) enrolled in madrassas; the geographical variation in madrassa enrollment across Pakistan; and enrollment trends over time with particular attention to two benchmarks—the Soviet invasion of Afghanistan (and the rise of the Jihadi movement against them in 1979) and September 11, 2001.

#### 3.1 Defining Madrassa Enrollment

We define madrassas as schools that teach a religious curriculum <u>instead</u> of one prescribed by the Pakistan Federal Ministry of Education. Schools that teach the government prescribed curriculum but add elements of religious teaching are considered a mainstream private or public school, not a madrassa.<sup>12</sup>

<sup>&</sup>lt;sup>12</sup> We follow the principle of "additionality" of the Pakistan ministry of education in this definition. Most private schools that wish to teach, for instance, computer programming or any other subject that is not part of the government curriculum will be counted as a general educational institution (and not a vocational institute) as long as they teach these subjects in addition to the prescribed curriculum. One type of school that could be mistakenly counted as a madrassa is a mosque school. These are schools housed in mosques that teach the normal state curriculum by regular education department teachers. These were started in the sixth five year plan (1983-1988) under the Junejo government

Counting the number of children going to madrassas presents additional issues. First, defining whether a child is actually going to school is not an easy task in a low-income setting where dropouts as well as sporadic attendance due, for instance, to family labor requirements are common. Numerous debates in the literature discuss the advantages (and limitations) of using enrollment figures from school registers versus actual attendance as alternate measures.<sup>13</sup> Our measure of enrollment tries to get close to the respondent's meaningful attendance as a measure of enrollment.

Breaking down enrollment by the *type of school* that the child attends is potentially a harder task if people use multiple types of education facilities simultaneously. Our definition of madrassa enrollment focuses on the principal school that the child attends. A child who is enrolled in a public school and attends a tuition center in the evening for additional private tuition counts as enrolled in a public school. Similarly, a child going to a public or private school in the morning and going to a madrassa for Quranic education part time, say in the evening is not counted as part of the madrassa enrollment.

One cautionary note with our definition is that it focuses on current enrollment. Children in Pakistan can and do come in and out of madrassas. Current enrollment by type of school, using an analogy from public health, provides a "prevalence" rather than "incidence" rate. That is, if children use both types of schools in different years, asking what type of school a child is enrolled in provides an accurate picture of current enrollment patterns but does not tell us what percentage of children were *ever enrolled* in public or private schools. This is an alternate exercise, which longer-term data can get at.

#### 3.2 Data Sources

We use three different types of household based data to verify our estimates and determine how sensitive they are to changes in definition and the year of the survey. Two sources are nationally representative, but date from 2001 or before, the third is data from a census of households carried out by the authors in 2003 as part of a project on educational choice. The first source is the "long" form of the population census in 1998, which is a large sample-based survey with information on enrollment. This survey is representative at the level of the district and region

as a cost effective way to use mosques but the program was not picked up later and is now gradually dying out. There are 8000 or so mosque schools in Punjab (EMIS).

<sup>&</sup>lt;sup>13</sup> See e.g. Glewwe, P. and M. Kremer (2005)

(rural or urban) and provides comprehensive coverage of the entire country.<sup>14</sup> We use this data to examine enrollment patterns across districts. The second type of data, based on household surveys, are different rounds of the Pakistan Integrated Household Survey (PIHS) carried out in 1991, 1998 and 2001. While the data is not as extensive as the census, it contains detailed household information on schooling and income, and has been used extensively by researchers both in Pakistan and the United States. Finally, we use the census of schooling choice among households that our research team conducted in August 2003 (referred to as the project on "Learning and Educational Achievement in Punjab Schools", or LEAPS). These data are only for three districts in the province of Punjab, but is very recent, was conducted by an independent team of academics, and is a complete census of all households in the selected villages. Consequently, it yields sufficient madrassa enrollment to examine correlations with household attributes in a meaningful manner (this data source provides information on four times as many children as the PIHS). Table A2 in the appendix shows how these different data sources are used in the paper.

Each source asks about madrassa enrollment in a slightly different but comparable way. The population census (1998) asks about the field-of-education ("*What is name's field of education*?") with options that include (among others) general education, engineering, medicine, or religious education. This question is also asked of all literate adults irrespective of their current enrollment status, allowing for comparisons in the stock of religious education over time. The PIHS rounds ask, "*What type of school is name currently attending*?" with options that include government school, private school, or *deeni-madrassa* (religious schooling). Finally, the LEAPS census directly asks, "*Is the child enrolled in a madrassa or an Islamic education school*?" Fortunately these different questions all give rise to similar numbers. This is reassuring since it suggests that any one particular result is not driven by the specific question or definition that was used.

#### 3.3 How Many?

According to the 1998 census of population, 159,225 students (all ages) were enrolled in madrassas; this represents 0.31 percent of all children between the ages of 5 and 19 (Table 1, Row 1). Since the total gross enrollment rate (the gross enrollment rate or GER is defined as total enrollment divided by the number of "eligible" children—in this case, children between the ages of 5-19) is 45 percent, madrassa enrollment as a fraction of total enrollment increases to 0.7

<sup>&</sup>lt;sup>14</sup> This is complemented with the census of private schools carried out by the Federal Bureau of Statistics in 2000 (<u>www.statpak.gov.pk</u>).

percent. The numbers from the PIHS are very similar—with between 151,000 and 178,000 children enrolled in madrassas across the 1991, 1998 and 2001 rounds, this accounts for less than 1 percent of all enrollment (around 0.7 percent of all enrollments in the 1991, 1998 and 2001 rounds). Despite the different definitions used and the problem of accurately estimating a low probability event in the PIHS (these surveys typically identify less than 100 children enrolled in madrassas), the numbers are well within the standard error bounds, and within 0.1 percentage points of each other—that is, there is less than 1/1000<sup>th</sup> of a difference between the percentages of enrolled children going to madrassas depending on the different sources.

These numbers can be benchmarked to enrollment in regular schools. Public schools run by the government enrolled between 16 and 17 *million* children in 1998 (Census of Pakistan, 1998); private schools enrolled almost one-third as many, at 6 million in 2000 (Federal Bureau of Statistics, Survey of Private Educational Institutes in Pakistan, 2000). As a percentage of children between the ages of 5 and 19, government schools accounted for 33 percent and private schools for another 12 percent. Again, since roughly one-half of all children between the ages of 5 and 19 are enrolled in school, as a percentage of enrollments these numbers approximately double to 73 percent and 26 percent.<sup>15</sup> This comparison suggests that there are *38* times as many children in private and *104* times as many in government schools compared to madrassas.<sup>16</sup>

Since the data were collected prior to 2001, geopolitical changes after September 11 could have led to greater madrassa enrollment. In addition, the household-based survey faces the usual problems of accurately estimating a low-probability event—although enrollment is less than 1 percent in these surveys, the sampling error is large (see Bauman, 2001, for a description of similar problems in estimating home-schooling in the United States). Finally, while the census of

<sup>&</sup>lt;sup>15</sup> Boys are more likely to be enrolled in madrassas compared to girls. The census reports that there are only 43 females enrolled in madrassas for every 100 males. This imbalance is significantly greater than the 68 enrolled females for every 100 enrolled males in overall education. For both boys and girls, madrassa enrollment starts off at the same age cohort between 5 and 9 years, but girls' enrollment drops off sharply while boys enrollment jumps for children between 10 and 14 and then tapers off for the cohort in their mid-twenties. That there are fewer females in madrassas is not surprising, but the similar number of girls as boys in the youngest age category is somewhat unexpected. Interestingly, for children between 5 and 9, the enrollments sex ratio is slightly *higher* in madrassa than in general education (76.9 vs. 75.6 percent) but drops off at a much faster rate in the madrassa as children become older. The usual disclaimers about the numbers being too small to draw finer comparisons still apply.

<sup>&</sup>lt;sup>16</sup> We could also compare these numbers to enrollment across countries. In their work on religious enrollment, Berman and Stepanyan (2003) compare a number of countries, including Pakistan (albeit based only on the PIHS). The comparison is fraught with difficulties, since they sometimes uses stocks and sometimes flows and the data is at times at the household level and others at the individual level. Nevertheless, using their numbers, as a percentage of total enrollment, madrassa enrollment in Pakistan is roughly equivalent to that in Bangladesh and Côte d'Ivoire and much less than in India (two states only) or Indonesia. Interestingly, madrassa enrollment in Pakistan corresponds closely to census estimates of *home* rather than religious schooling in the United States—the former ranges from 1 to 2 percent (Bauman 2001) while the latter is closer to 8 percent (National Center for Education Statistics, 2001).

populations does not face the problem of small samples, it is not that recent (1998) and some may have reservations regarding the quality of government data.<sup>17</sup>

The LEAPS census of schooling choice conducted in 2003 provides a rough check on these numbers (see appendix for details). This census was conducted in three districts of Punjab and villages were chosen randomly based on the criterion that each village must have at least one private school. Typically, this means that the villages lies somewhere between fully urban and fully rural populations and are *not representative* of the districts that they are in.

Estimates from the LEAPS census show that as a percentage of enrolled children, the numbers in two of the three districts are slightly higher than those of the population census. In the third (Rahim Yar Khan) there is a large difference, with the census reporting that 1 percent of all school-going children attended madrassas, and the LEAPS showing that the fraction is closer to 3.7 percent (Table 2). There are three potential explanations for this difference. First, the LEAPS data is not representative of the district and could be off the mark for districts with wide variation in madrassa enrollment across rural and urban samples. Second, the experience of the last five years could have varied dramatically across districts—in some, the enrollment fractions did not change and in others it increased substantially. Third, the data could point to systematic problems with the census estimates from certain districts, or the statistical problems that arise when we try to estimate low-probability events.

#### **3.4** Explaining the Differences

If we take for granted that the existing data sources are dated, then reality is better represented by the more recent LEAPS census data. In this case, total enrollment in madrassas, using a population-weighted average across the three districts would be 1.7 times that in the 1998 government census. Adding in a (generous) 5 percent enrollment growth rate for every year, this puts the total number of children enrolled in madrassas at 410,000. This estimate is still conservative if a significant proportion of those enrolled in madrassas is not linked to any household and therefore are not picked up in household-based surveys. This could happen if a substantial fraction of children in madrassas are orphans. <sup>18</sup> While there are no countrywide estimates, a study by the Institute of Policy Studies in Islamabad (2002) found that 15 percent of

<sup>&</sup>lt;sup>17</sup> In our own analysis, we find the quality of the data generated by the Federal Bureau of Statistics in Pakistan to be consistently high. We have used the FBS Census of Private Schools (PEIP, 2000) to guide our fieldwork and feasibility study for LEAPS and found it tallied with the situation on the ground quite well, even in remote villages.

<sup>&</sup>lt;sup>18</sup> The percentage of enrolled children going to a madrassa will only be affected if the share of orphans going to madrassas is higher than their share in regular schools.

all children enrolled in a sample of madrassas were orphans. In the worst-case scenario (where all orphans are enrolled only in madrassas), our numbers would have to be inflated by 15 percent to arrive at actual enrollment. Thus, to arrive at a liberal estimate, we can add in a further 15 percent for orphans to take the total up to (approximately) 475,000, which is still below the *lowest* estimate in the existing literature. What explains this difference?

Police surveys in Punjab and Sindh quoted in the literature estimate that there are 253,125 students enrolled in madrassas in Punjab in 2002 and 264,169 in Sindh in 2003. Our equivalent number from 1998 for the Punjab is 96,125. For Sindh, the number is ten times greater than that in the census, with Karachi accounting for all the difference. As we try to unearth further the details of the police numbers, there are two observations. First, there is no information available on the methodology of the police surveys. Our interviews with police personnel suggest a lack of documentation, certainly when compared to those of established statistical surveys. We have no way of knowing whether these numbers are from enrollment records in the madrassas or children attending on a given day or whether they are based on a census of establishments or a sample. Second, the police surveys are establishment-based surveys that include all students who attend madrassas (full-time students and children attending part-time for Quranic literacy classes), whereas the household based surveys like the census and PIHS question include only those who attend madrassas full-time. Anecdotal evidence suggests that small stints in a madrassa, either for Quranic literacy or for a short time after primary school is fairly common.<sup>19</sup> From virtually any policy perspective including evening Quran classes in enrollment figures seems misguided. Regrettably, until now almost all enrollment numbers cited have been based on establishment surveys which do just that.

Particularly surprising is the vast discrepancy in madrassa enrollment as a fraction of enrolled students. Prior to this paper, the predominant estimate came from an International Crisis Group report (2002) that estimated a third of all enrolled Pakistani children attend madrassas. Our estimates, by comparison, suggest that this fraction is close to 1 percent. Upon investigating the discrepancy, we found that the ICG's estimate was the result of a misreading of the total enrollment numbers in Pakistan which resulted in their estimate being inflated by a factor of ten. After a draft of this paper pointed out the mistake, ICG retracted the estimate. Unfortunately, during the two years it remained uncorrected the estimate itself was widely propagated in a

<sup>&</sup>lt;sup>19</sup> Ali (2005) presents some indirect evidence that the distinction between part time and full time students is important. He finds that number of resident and nonresident students in madrassas is roughly equal. His study however is subject to some of the same criticisms of establishment based surveys and is limited only to Islamabad and one other teshil (equivalent to a county) out of a total of more than 300 in Pakistan.

number of major newspapers. The immediate validation and propagation of this number without any attempt to "fact-check" is perhaps more troubling than the original error. For example, even if the number of enrolled in madrassas were 1.5 million, the highest estimate in reports and articles, this would still imply that 6 percent of all children in the educational system are enrolled in madrassas.

#### 4. Variation across Districts and Time

Using the published data sources we can also look at how madrassa enrollment varies across different districts—the difference between Attock and Rahim Yar Khan in the LEAPS data suggests that this may be substantial—and we can look at how such enrollment has changed over time. Both these exercises yield similar conclusions, pointing to the importance of the border region with Afghanistan and the impact of the Afghan war years on time trends in madrassa enrollment.

#### 4.1 Variation across Districts

Pakistan is divided administratively into four provinces with 102 districts—Punjab, Balochistan, North-West Frontier Provinces (NWFP), and Sindh—plus the federal capital Islamabad, the Federally Administered Tribal Areas (FATA), the federally administered Northern Areas and Azad Jammu and Kashmir (AJK). The four provinces or Punjab, Balochistan, Sindh and NWFP, together with Islamabad, account for more than 97 percent of the population. Geographically, parts of Balochistan, the NWFP and FATA border Afghanistan. Sindh and Balochistan are sparsely populated provinces, with the exception of Karachi in Sindh, which is the single biggest metropolis in the country with a population approaching 10 million. We use data from the population census, 1998, as well as the census of private schooling, 2000, to provide estimates of madrassa, private, and government school enrollment in each district except for those in the province of FATA.

The geographical dispersion of madrassa enrollment depends on how we define madrassa prevalence. There are three alternatives. We could present a geographical breakdown of the *total* number of children enrolled in madrassas. This number is related to the total population of the district, and may thus reflect only the size of the district relative to others. Another option is to use the equivalent of the Gross Enrollment Ratio (GER), defined as the total enrollment divided by the number of "eligible" children—in this case, children between the ages of 5-19. This statistic provides an estimate of the "penetration" of madrassas, but it does not take into account the overall enrollment decision of the family. Thus, a district with two children enrolled in

12

madrassas, and 20 children enrolled in private or public schools out of a total of 100 children will have exactly the same Gross Enrollment Ratio (GER) as a district with two children enrolled in madrassas and 98 children enrolled in regular schools. To the extent that we want to distinguish between these two districts, a third statistic, the ratio of children enrolled in madrassas to total enrollment (the madrassa fraction of enrollment or MFOE), can also be used. The picture changes dramatically depending on whether we use the raw numbers or the ratio of children enrolled in madrassas to total enrollment. However, since enrollment in madrassas is highly correlated with total enrollment, there is little difference in the pattern of madrassa enrollment whether we use the GER or the fraction of enrolled children in madrassas.

Figure 1a shows the *number* of children enrolled in madrassas for every district in the country. As expected, numbers are closely linked to population size—the three most populated districts account for one-quarter of the enrollment, with the bulk of enrollment in large urban metropolises. Madrassa enrollment is also higher in the Saraiki language belt districts of Southern Punjab (for instance, Rahim Yar Khan) compared to the rest of the country.

The fact that the *number of children* enrolled in madrassas is higher in more populated districts indicates nothing more than the size of the district. Figure 1b normalizes this number with total enrollment. Districts in the dark solid colors have high madrassa enrollment compared to total enrollment (still less than 7.5 percent), and districts in diagonal stripes have the lowest enrollment fractions in madrassas. What stands out is the very high madrassa fraction along (and only along) the western border with Afghanistan. This is the Pashtun belt—the "Pashto" speaking population most directly influenced by events in Afghanistan.

Pishin (the district bordering the Kandahar region of Afghanistan) is the only Pashto speaking district in the top 15 when we use the total number of children enrolled in madrassas, but when we deflate this number by total enrollment (or the number of eligible children) *all* the top ten districts are in the Pashto speaking belt. If we use 2 percent of total enrollment as a cutoff for "extreme" madrassa enrollment, all 14 districts that can be classified as such are either in Balochistan or the North-West Frontier Province. Leaving aside the Pashtun belt and Karachi, madrassa enrollment in the rest of the country is spread very thinly across all districts. That is, rather than districts with high enrollment and districts with low enrollment, a very small number of children in every district are enrolled in madrassas. Seventeen districts fall in the 1 to 2 percent MFOE group with the remainder reporting madrassa FOE below 1 percent for the bulk of the districts in the country, madrassa enrollment falls between 0.02 and 1 percent of total enrollment.

Thus, there are two distinct geographical patterns of madrassa enrollment in the country. Enrollment is systematically higher among districts that border Afghanistan (still with just over 4 percent of enrolled children in madrassas in all of them except Pishin). Apart from this group, enrollment is thinly spread among all districts in the country. Perhaps this pattern also reflects variation in the types of madrassas in these different areas—clearly, differences (if any) between madrassas in the Pashto belt and the rest of the country is a potential area for research.

#### 4.2 Variation across Time

The PIHS data show that the growth in madrassa enrollment during the 1990s was the same as that in enrollment in all schools. In fact, madrassa enrollment as a fraction of total enrollment decreased marginally, although the differences are well within the margin of error. Since the *absolute* number of madrassa-going students increased by 16 percent over the 10 years, the decline in the proportion was due to slightly higher growths in overall enrollment during this period.

Over a longer time horizon, we also compare the stock of individuals who stated a religious "field-of-education" on the census long-form. This cohort-based analysis assumes that changes in madrassa enrollment will be picked up 10 to 14 years after the birth of the relevant cohort. That is, a sudden increase in 1980 would correspond to an increase in the stock of individuals reporting religious education for the cohort born between 1966 and 1970.

The stock of individuals reporting religious education as their "field" displays a distinct U-shaped pattern (Figure 2). People born between 1944 and 1948 were more likely to have religious education than those born between 1949 and 1953. This pattern continues until the cohort born between 1959 and 1963, then stabilizes for the next two cohorts and finally starts increasing. Those born between 1974 and 1978 were *more* likely to report religious education as their field than those before. This increase continues until the last cohort we have completed educational history data for, those born between 1979 and 1983.

Interestingly, the downward trend halts for the age-cohort that comes of school-going age in the years surrounding the rise of the Zia-ul-Haq military government and the ensuing religionbased resistance to the Soviet invasion of Afghanistan starting in 1979. Further, the largest jump is in the cohort born in 1979-83. This cohort would be 10 years of age in the period 1989-93 coinciding with the withdrawal of the Soviet Union and the rise of the Taliban.

#### 5. Variation across Households

This section looks at variation in madrassa enrollment at the level of the household. This study was not designed, and is not capable of, presenting definitive statements regarding the choice of madrassas among households as a schooling choice. As such, we do not attempt to go beyond simple tabulations and associations. Nevertheless, the exercise adds some value to our understanding of madrassa enrollment.<sup>20</sup>

Previous studies on this important question (Berman and Stepanyan, 2004) have been hampered by small sample sizes on the one hand (there are 100 children who attend madrassas in the PIHS data) and lack of household-level data (the census only provides district-level aggregates). In contrast, the LEAPS census has schooling choice data on 150,000 children at the household level; even with 1 percent enrollment, this gives us 1,500 children enrolled in madrassas, a number that is sufficiently large to draw meaningful conclusions.

We first ask a simple question. If we look at households who have a child enrolled in a madrassa, what do the schooling choices of *other* children in the household look like? We look at households that had at least two enrolled children, and classify them as (a) "all madrassa" if all the children attend a madrassa, (b) "madrassa/public" if at least one child goes to the madrassa and one to a public school, (c) "madrassa/private" if one attends the madrassa and the other attends private school and (d) "madrassa/public/private" if the households had 3 or more enrolled children using all three options simultaneously. Finally, we repeated this exercise in households with at least one child going to public school and with one child going to private school.

The results are startling (Figure 3). Among households with at least one child enrolled in a madrassa (call them "madrassa households") only 23.5 percent can be classified as "all madrassa" households. The majority of "madrassa households" (just under 50 percent) use both madrassas and public schools, and another 28 percent use either madrassas and private schools or all three simultaneously. Among households with at least one child enrolled in private school, 48.5 percent enroll all their children in private schools and another 49.6 percent use the private/public option simultaneously. If the choice of a madrassa or a private school provides

<sup>&</sup>lt;sup>20</sup> Differences in madrassa enrollment could be driven by differences across villages rather than households—i.e., in some villages all the children go to madrassas and in others none of the children attend. Most of the variation in madrassa enrollment (in the set of enrolled children) is *within* rather *then between* villages. For example the difference in enrollment ratios in a village at the 90<sup>th</sup> percentile of madrassa enrollment and one at the 10<sup>th</sup> percentile is only 3.4 percent. This also holds at the more disaggregated settlement level (some villages have more than one settlement), although less strongly, with more variation stemming from *within* settlement differences than *between*.

information about the ideology of the household, the data suggest that the choice of a *private* school is more ideologically driven than the choice of a madrassa.

The fact that most variation in madrassa enrollment is *within* rather than *between* households implies that any predictions about who will send their child to a madrassa based on *household* attributes will be fairly poor. The comparison done by Berman and Stepanyan (2004) looked at differences between "madrassa households" and "non-madrassa" households. A similar comparison in the LEAPS data (Table 3) shows an association between lower-income households and madrassa enrollment and households with less educated heads and madrassa enrollment, but the magnitude of these associations is small. The heads of "madrassa households" are illiterate in 7 percent more cases and slightly poorer (0.5 percent more likely to earn less than Rs.7500 per month).<sup>21</sup> The largest difference between household types is their proximity to a private school—among households with a child in a madrassa, 49 percent live in settlements with a private school; this number is 72 percent for households with no children in madrassas.

#### 6. Taking Stock: What can we say about established hypotheses?

Although the last finding could be seen as supporting the theory that madrassas have emerged as the only viable alternative to poor government schooling, a closer look shows that the prevalence of private schools substantially complicates matters. We look at the fraction of children enrolled and the market shares of schools offering public, private, and madrassa education under three different scenarios. One scenario is when both private and public schools are present in the settlement, the second is when *either* a private or a public school exists (non-exclusively), and the third when neither is available in the settlement that the household is located in.<sup>22</sup>

Three interesting findings emerge (Figure 4).

1. In settlements with both private and public schools, the share of private schools increases with income. Nevertheless, even among the poor more than 30 percent of all families

<sup>&</sup>lt;sup>21</sup> The significant difference between madrassa and non-madrassa households in terms of income arises only when we use Rs.7,500 as the monthly income cutoff to distinguish poor and non-poor households—alternative cutoffs of Rs.2,500 or Rs.5,000 show no significant differences between poor and non-poor households. Importantly, 97% of all households earn below Rs.7,500.

<sup>&</sup>lt;sup>22</sup> Recall that the LEAPS sample was taken from a list frame of villages that had at least one private school. To look at schooling choices under these three scenarios, we divided villages into settlements and plotted enrollment shares in each type of settlements. These settlements are often far from each other, and thus act more as self-contained units than the administrative definition of a village. In the LEAPS data, there are 112 villages, but 253 settlements, generating considerable variation for this exercise. These findings are robust in a multivariate regression context.

send their children to private schools. Madrassas account for less than 1 percent of all enrollments, and this share is no higher among the poor compared to the rich.

- 2. In settlements with either a private or a public school the exact same patterns are observed with regard to income and again, madrassa shares are no different among the rich and the poor.
- 3. In settlements with no public or private schools the enrollment patterns are very different. The largest differences arise in the choice of enrollment, rather than schooling choice *conditional* on enrollment. In settlements without a public or a private school, families are more likely to exit from the educational system altogether rather than enroll their child in a madrassa. The drop in enrollment is dramatic, falling from 70 percent to 40 percent among the poor and from 87 percent to 68 percent among the rich. The market share of the different types of schools also changes. Government schools and madrassas *increase* their share while the private schools share drops. However, the increase in the market share of government schools is insufficient to overcome the drop in enrollment, so that total number of children in government schools still declines; the opposite is true for madrassas. These settlements are also the only ones where there is a clear relationship between income and madrassa and among the rich this decreases to 2.5 percent.

These numbers suggest that the schooling decision for an average Pakistani household in a rural region consists of an enrollment decision (should I send my child to school) followed by a private/public decision, with a madrassas possibility. When there are no nearby schools, households exit from the educational system altogether although there is evidence of an increase in the market share of madrassas among the poor in these settlements. When both private and public schools are available, richer households exit to the private system, but there is no difference in madrassa shares with household income. It's possible that when richer households use the private sector, resources are freed up for use in public schools leading to an overall increase in enrollment.

For robustness, we also conducted a multivariate analysis of madrassa enrollment using household head education, household wealth, household land holding, availability of outside schooling options in the settlement, child gender and age. The above findings remain unchanged. The range of schooling options in the settlement matter and it is only when no outside schools are present that madrassa enrollment shows sensitivity to income. These regression analysis results are not reported here as they don't add anything beyond figure 4.

17

The key issue then becomes the placement of public and private schools. Andrabi, Das, and Khwaja (2005a) show that private schools overwhelmingly locate in villages where there are pre-existing public schools. This may not be an insurmountable barrier as 2,500 new private schools were set up between 1994 and 1995. Just three years later in 1998, *6,000* new schools were set up and in 1999 this increased to 8,000. Half of the growth in private schools occurred in rural villages. If current trends continue (and our data collected in 2004 suggests it will), the number of villages in Punjab province, with half the country's population, with a private school will approach 50 percent by the end of the decade.

These schools are not particularly expensive to attend. The median annual tuition fee in rural Punjab is Rs.650 (just under \$1 per month). Using household expenditure data from the PIHS, this represents 1.7 percent of average household expenditure so that a family with 4 children would spend 7 percent of total expenditure if all four children attended private schools (Andrabi, Das, and Khwaja, 2005b). By comparison, the ratio of private school fees to household income in high-income countries is high—for instance, the average annual fees in a private school in the United States of \$2,200 (National Center for Educational Statistics, 1993) corresponds to 9 percent of median per capita income. The analog in Punjab is closer to 2.5 percent suggesting a four-fold difference in the tuition to income ratio across the two economies.

A number of explanations apart from the "failed-state" hypothesis have been proposed in the literature. Another, equally valid hypothesis is that the rise of madrassa enrollment was linked to the Afghan war. The data does show a reversal of the declining trend in madrassa enrollment between 1948 and 1965, with increases in the percentage of adults with religious education in the cohorts born after this date. There is also wide geographical dispersion in the prevalence of madrassa education in Pakistan. Although all districts report that less than 2.5 percent of children in the relevant age group (children between the ages of 5 and 19) are going to madrassas, the Pashto speaking belt that borders Afghanistan stands out in terms of the popularity of madrassas as an educational choice.

The notion that the madrassa movement coincided with resistance to the Soviet invasion of Afghanistan is supported by the 1998 data from the population census. The increase in the stock of religiously educated individuals starts with the cohort that came of age in 1979 (the year of the Soviet invasion of Afghanistan) and the largest increase is for the cohort co-terminus with the rise of the Taliban. Combined with the fact that the largest enrollment percentage in Pakistan is in the Pashtun belt bordering Afghanistan, this suggests events in neighboring Afghanistan influence madrassa enrollment. Is there something intrinsic about Pashtun sensibility or tribal culture that leads to higher madrassa enrollment? The differentiation of the Pashtun and non-Pashtun districts does not extend to Pashtun and non-Pashtun households in the LEAPS data. We find no evidence that Pashtun households are more likely to send their children to madrassas compared to the rest of the sample, suggesting that geopolitical factors and geographical proximity to Afghanistan matter more than cultural preferences.<sup>23</sup>

Similarly there is no evidence for religiosity or household preference-based models of madrassa enrollment. The radical religiosity argument suggests that children are more likely to be sent to madrassas when the family favors a radical brand of Islam. If true, what are we to make of the fact that more than 75 percent of all households with a child in a madrassa also send a child to a public or private school? In a multivariate context we checked whether households identified as "radically Islamic" were more likely to send their child to a madrassa.<sup>24</sup> Again, we found no difference between these households and others—the probability of choosing a madrassa increased by 0.40 percent, but the increase was statistically insignificant and small.

Many interviews in the press suggest that madrassas provide free food, clothing and stipends to the poor. This implies significantly higher madrassa enrollment among poorer segments of the population, a view also advocated in a number of interviews with policymakers in Pakistan. The "three-scenarios" figure (Figure 4) shows that this is true only in settlements where there are neither private nor public schools. In general, the effect of income on enrollment overwhelms the effect on the choice of education type making madrassa enrollment *lower* as a percentage of population in poorer families than in richer families. Once again the above finding still holds in a multivariate analysis (not reported) of madrassa enrollment using household head education, wealth, land holding, availability of outside schooling options in the settlement, child gender and age.

<sup>&</sup>lt;sup>23</sup> The data from the LEAPS census asked about ethnic and caste identity, and households that classified themselves as "Pathan" or "Afghani" were used to represent Pashtun households. In line with the usual residential patterns of individuals with Pashtun backgrounds, most of these households are in district Attock in the North of Punjab.

<sup>&</sup>lt;sup>24</sup> In a largely Islamic country it is difficult to find good measures of religiosity. No data on religiosity was collected as part of the census and a more recent and detailed household survey that includes information on time-use elicits little variation—everyone reports high mosque attendance and regular prayers. An alternative, suggested by David Evans at Harvard University, which we pursue here, is to use recent developments in the use of "names." Research by Fryer and Leavitt (2004) demonstrates the increasing use of names to define race identity in the United States. We postulate that households who named (at least) one child "Osama" (also spelt Usamah, Usamma or Usama) are more likely to favor a radical brand of Islam. The use of the name Osama was minimal until 1998, and then peaks in 1998 and 2001, following disruptive events. Of course, the naming of the child may reflect name recognition rather than ideology and this must be kept in mind. To the extent that naming a child "Osama" is a good indicator of radical religiosity, we find no evidence of this effect in the data.

#### 7. Conclusion and Caveats

Analysis of published data sources and the LEAPS survey show that existing estimates in the literature of madrassa enrollment are highly exaggerated. Our most liberal estimate, which doubles the census/PIHS numbers, and adds in a further 15 percent for orphans, is still below the lowest estimate in newspaper articles and policy reports. This imbalance is accentuated when we look at the fraction of children enrolled in madrassas, either as a percentage of school-aged children or enrolled children. This fraction has been overstated by a factor of 10 in the Los Angeles Times (2003), and 33 in the report by the International Crisis Group (2002). Moreover, there is currently no evidence of a dramatic explosion of enrollment in madrassas in the 1990s. Beliefs about prevalence of madrassa enrollment in Pakistan are an example of conventional wisdom, in the classic Galbraithian sense—we accept these numbers simply because we find them acceptable.

The geographical dispersion of madrassa enrollment helps us to understand the use of religious schooling. Madrassas are most popular in the Pashtun belt with the top ten districts in terms of the fraction of enrolled children in madrassas all bordering Afghanistan (where they still account for less than 2 percent of all school-aged children). Time trends also support a strong Afghan war influence. Madrassas declined in popularity for cohorts born between 1947 and 1974 and increased thereafter. The biggest jump is for the cohort born between 1979 and 1983; this corresponds to those children who would start attending school around the rise of the religion based resistance to the Soviet invasion of Afghanistan. It appears that this "Afghan" influence is related more to geographical proximity than to preferences for religious schooling among Afghan immigrants—the LEAPS data shows no difference between Pashtun and non-Pashtun households in the use of madrassas.

At the level of the household, most variation in madrassas enrollment is *within* rather than *between* families. Among households with at least one child enrolled in a madrassa, 75 percent send their other child to a public or private school or both. Historians of religious education choices will find this reassuring—during the 18<sup>th</sup> and 19<sup>th</sup> centuries, most European countries followed a similar pattern with one child sent to the church and others sent for a secular education (or no schooling at all).

Are poorer families more likely to send at least one child to a madrassa? At an aggregate level there is little difference between poor and rich households in the choice of religious

20

schooling. However, this masks an important difference between two different types of settlements. In settlements where other schooling options exist, less than 1 percent of all enrolled children go to madrassas and this fraction is the same for all income groups. In settlements where there are no other schooling options the fraction of children going to madrassas increases and is higher among the poor compared to the rich (although it stays below 4 percent for all income groups). Nevertheless, the biggest difference between these two types of settlements is *not* the increase in the use of madrassas but the dramatic decline in overall enrollment. Thus, though the share of madrassas increases, this is offset by a sharp reduction in the size of the overall enrollment pie.

It is likely that the number of settlements without public or private schooling options will reduce considerably during the next decade, primarily due to an ongoing dramatic explosion in the growth of private schools. In 1983 there were approximately 3,300 private primary and secondary schools in the four biggest provinces (Jimenez and Tan 1987)). In 2000 the same four provinces had 32,000 private schools, an almost ten-fold increase in less than two decades (Andrabi, Das and Khwaja, 2005b). The growth in low-cost rural private schools is particularly dramatic, a point left out of the current debate on education in Pakistan. For the average child (even a relatively poor one), the most popular alternative to government schooling is a private school, not a madrassa.

This paper does not address a number of important questions. Both case studies and personal visits suggest that madrassas vary in their character and the education that they impart, ranging from neighborhood evening religious education schools to those incorporating a more extreme radical militant view. *None* of the data sources distinguish between different types of madrassas. All types of madrassas are included in our enrollment estimates. Furthermore, we are unable to provide an in-depth view of madrassa goers. For a case-based approach with detailed studies of select madrassa see Stern (2000) and various press reports. These case studies describe the mindset of madrassa students, teachers, and religious leaders and provide psychological portraits of such individuals.

The results presented here will speak differently to people with different concerns. One concern is to obtain a better understanding of how madrassas are incorporated into the educational decisions of households. This paper has talked about madrassa enrollment in a framework well known to empirical economists, which deals with issues of poverty and school quality in developing countries. Phrased in terms of household choice (should I send my child to public school, private school, or a madrassa?), the inclusion of madrassas as a schooling

21

alternative has a negligible effect on household decisions. Consequently, for those interested in individual decisionmaking, our results suggest that madrassas do not form an important part of the decision-making of the average (or even the  $98^{th}$  percentile) of Pakistani households.

A second concern relates to global security issues and, under this view, absolute numbers matter. While we do not have data on whether madrassas promote extremist views and recognize that this is likely to differ across different types of madrassas, we can conclude that current estimates of madrassa enrollment—both absolutely and in percentage terms—are significantly overstated. Moreover, existing theories fail to adequately explain madrassa enrollment and largely ignore intra-household considerations which appear important.

If a pro-active policy towards madrassas is necessary despite the small numbers, more sophisticated theories as well as additional up-to-date, publicly available and verifiable data are needed. This however, is not an easy task. Given the spatial and temporal patterns of overall madrassa enrollment we found, and the very small percentage of children enrolled in madrassas, the only reliable way to capture such enrollment and the correlates of madrassa use is with very large scale surveys, perhaps even censuses, in a representative sample of villages *throughout* the country. This is a costly affair. Whether the money is better spent in increasing school quality in Pakistan requires careful thought.

#### References

The word "processed" describes informally reproduced works that may not be commonly available through library systems.

- Ahmad, Akbar S. 2002. "Ibn Khaldun's Understanding of Civilizations and the Dilemmas of Islam and the West Today." *The Middle East Journal* 56 (1): 20-45.
- Ali, Saleem H. 2005. Islamic Education and Conflict: Understanding the Madrassahs of Pakistan, Paper presented at the US Institute of Peace, June 24, 2005
- Andrabi, Tahir, Jishnu Das, and Asim I. Khwaja. 2005a. "Students Today, Teachers Tomorrow? The Rise of Affordable Private Schools The World Bank, Washington D.C. Processed.
- Andrabi, Tahir, Jishnu Das and Asim I. Khwaja. 2005b. "Private Schools: Limitations and Possibilities?" The World Bank, Washington D.C. Processed.
- Bauman, Kurt. 2001. "Home Schooling in the United States: Trends and Characteristics."Working Paper Series 53. Population Division, U.S. Census Bureau, Washington, D.C.
- Berman Eli and Ara Stepanyan. 2003. "How Many Radical Islamists? Indirect Evidence from Five Countries." University of California. San Diego. Processed.
- Burki, Shahid Javed. "Basic Education in Pakistan and Afghanistan: The Current Crisis and Beyond." Brookings Forum on Universal Education. <u>http://www.brook.edu/comm/transcripts/20011217.htm.</u>
- Clinton, Hillary Rodham. February 2004, Addressing the National Security Challenges of Our Times: Fighting Terror and the Spread of Weapons of Mass Destruction, A Brookings leadership Forum, The Brookings Institution, Washington DC
- <u>Dalrymple</u>, William. 2005. Inside the Madrasas, New York Review of Books, November,2 2005.
- Federal Bureau of Statistics. Various years. www.statpak.gov.pk

- Fryer, Ronald G. Jr., and Steven Levitt 2004. "The Causes and Consequences of Distinctively Black Names." *Quarterly Journal of Economics* 119 (3): 767-805.
- Glewwe, Paul and Michael Kremer. 2005. "<u>Schools, Teachers, and Education Outcomes</u> <u>in Developing Countries</u>,", forthcoming in *Handbook on the Economics of Education*, <u>Elsevier</u>.
- Goldberg, Jeffrey. 2000. "Inside Jihad University: The Education of a Holy Warrior." *New York Times Magazine* June 25.
- International Crisis Group. 2002. "Pakistan: Madrassahs, Extremism and the Military." ICG Asia Report 36. Islamabad/Brussels.
- Jimenez, E. and J. P. Tan. 1987. "Decentralized and Private Education: the Case of Pakistan." Comparative Education 23: 173-90
- IPS Task Force. 2002. *Pakistan: Religious Education Institutions. An Overview*. Institute of Policy Studies. Islamabad.
- Los Angeles Times. 14<sup>th</sup> April 2003. "The World Dollars to Help Pupils in Pakistan". Los Angeles.
- Looney, Robert. 2002. "A U.S. Strategy for Achieving Stability in Pakistan: Expanding Educational Opportunities." *Strategic Insights* 1(7). <u>http://www.ccc.nps.navy.mil/si</u>
- Ministry of Education, Government of Pakistan. 2003. *Directory of Deeni Madaris in Pakistan* 2003. Curriculum Wing (Islamic Education Sector), Ministry of Education.
- Ministry of Finance, Government of Pakistan 2002. Economic Survey 2001-02. Government of Pakistan, Islamabad.
- Ministry of Finance, Government of Pakistan 2003. Economic Survey 2002-03. Government of Pakistan, Islamabad.
- Musharraf, Pervez, Tuesday, February 12, 2002, Remarks by Pakistani President Pervez Musharraf, Carnegie Endowment for International Peace, Washington DC
- National Center for Education Statistics. 2001. National Center for Education Statistics Analysis Report.
- Rahman, Tariq. 2004. "The Madrassa and the State of Pakistan: Religion, Poverty and the Potential for Violence in Pakistan." Himal South Asian. February.

- Rashid, Ahmed. 2000. *Taliban: Militant Islam, Oil and Fundamentalism in Central Asia.* New Haven, Conn."Yale University Press.
- Singer, Peter W. 2001. "Pakistan's Madrassahs: Ensuring a System of Education not Jihad." Brookings Institutions Analysis Papers 41. Washington DC.
- Stern, Jessica. 2000. "Pakistan's Jihad Culture." Foreign Affairs 79(6): 115-126.
- The 9/11 Commission. 2004. The 9/11 Commission Report: Final Report of the National Commission on Terrorist Attacks Upon the United States.
- The Times. 10<sup>th</sup> August 2002. "British Businessmen are Funding Schools that Breed Terror." London.
- The White House. June 24, 2003, Office of the Press Secretary, Remarks by President Bush and President Musharraf of Pakistan in Press Availability
- Zaman, Mohammad Qasim. 2002. *The Ulama in Contemporary Islam: Custodians of Change*. Princeton: Princeton University Press.

#### Appendix

Our first data source is the 1998 population census where the question asked on the long form is the type of schooling attended by the respondents. One of the coded response options is *"deeni taleem"*, exactly translated as religious education. The long form is not asked of every household, so the response is an estimate. However, the numbers are representative at the district rural/urban level. These census numbers are used for delimiting electoral constituencies and also as a sampling frame for most government and international surveys. We have used the census document for designing village level sampling and have found it to be generally consistent with our own fieldwork. We also exploit other district level data in the census document such as extent of public utilities like electrification and piped water as well as the quality of the housing stock (as a proxy for wealth) to correlate with religious enrollment.

The second data source is the Pakistan Integrated Household Survey series where we use data from 199, 1998 and 2000. This is a widely used data set internationally for poverty and related matters. The data on religious schooling has been used by Berman and Stepanyan (2004) as well. In all three surveys the question is on type of school and Islamic/religious is a coded response option.

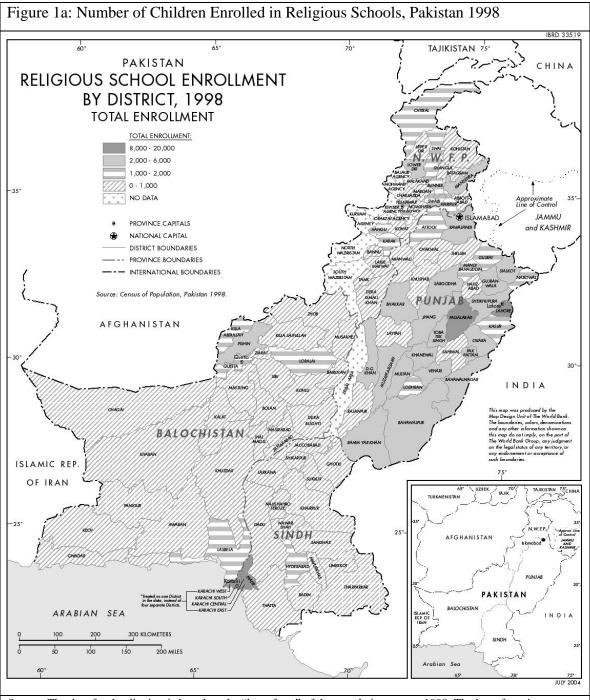
Our third source is a specially conducted household educational census conducted by our research team in 125 villages in three districts of Punjab in 2003. This is an extremely rich data source that allows us to extensively look at school choice in rural Punjab at the household level as well as within the household. Here again, we classify a school as madrassah if it provides religious education and does not teach the state prescribed curriculum and a child as "enrolled in a madrassa" if he/she is attending a madrassa full-time The sampling for this data was based on an ongoing study of educational choices in Pakistan. We picked villages randomly from the three districts *conditional* on their having a private school. Typically, this meant that the villages in our sample are (a) bigger and (b) richer than the average village in the district.

#### Problems of madrassa definition

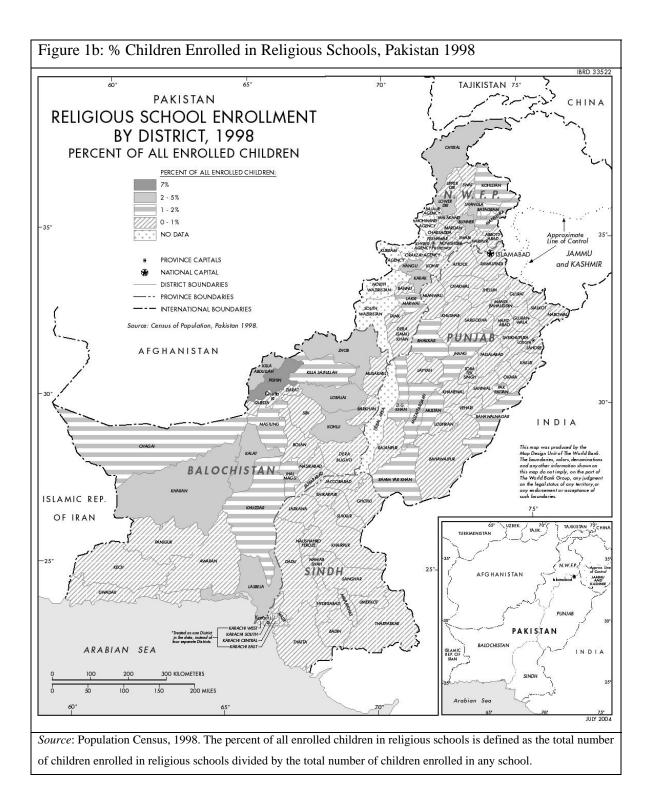
Table A3 shows what happens under alternate assumptions regarding the definition of madrassas. The table presents three different estimates, the lowest of which we call the "conservative" estimate and the highest the "liberal" estimate. Typically, allowing for more liberal estimates doubles the percentage of children enrolled in madrassas; for this paper we use the moderate estimate as the relevant number.

This doubling though highlights an important problem. Since madrassa enrollment is very small as a percentage of the total, estimating the number precisely requires very large samples and a precise definition of what we mean. Despite interviews of over 150,000 children, we capture only 1,500 enrolled in madrassas. Small changes in the definition cause small absolute changes in the percentages, but could dramatically change the overall number. Likewise, for extremely low probability answers, errors in data entry even at a 1 percent rate can substantially affect the result.

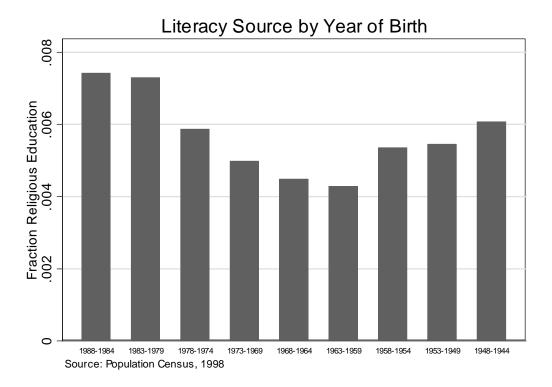
#### **Figures and Tables**



*Source:* The data for the districts is based on the "long-form" of the population census 1998. The long-form is administered to a sample of households in the census and is representative at the district/rural-urban level. We classify a child as enrolled in religious school if he/she reports her "main field of education" as "religious education".

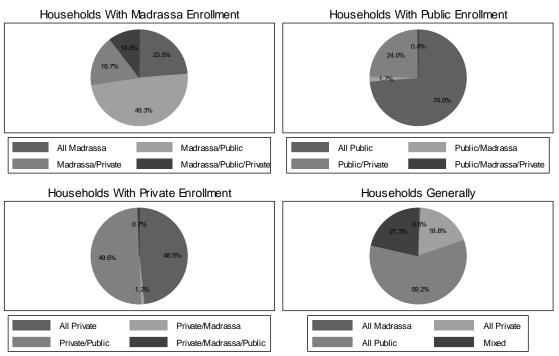






*Note:* Field of education is taken from the long form of the 1998 Population Census and is asked conditional on the interviewee being literate. Every bar shows the proportion of literature individuals in each birth cohort who report that they received a "religious education". The first birth-cohort is individuals born between 1984 and 1988, who were therefore between the ages of 10 and 14 at the time of the survey. The last bar is for individuals born between 1944 and 1948, who were between 56 and 60 at the time of the survey. We make no attempt to control for selection due to deaths over this period.

#### FIGURE 3



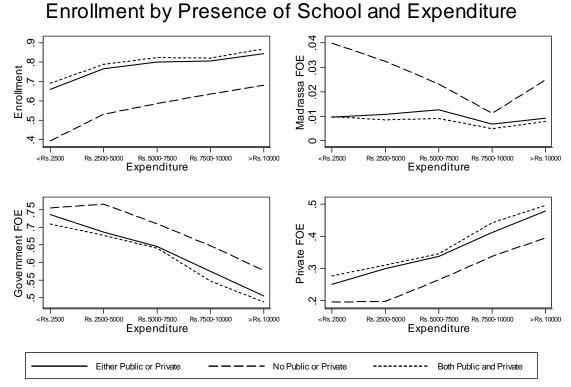
## Household Enrollment Choices

Source: LEAPS Population Census, 2003

*Note:* This graph shows enrollment choices among households with at least two enrolled children that have one or more children attending a madrassa (top-left), a government school (top-right), a private school (bottom-left) and any school (bottom-right). By construction, households with private, government and madrassa enrollment

(Madrassa/Public/Private) must have at least three enrolled children. Thus, *among* households with at least one child in a madrassa, close to 50% have another child who is enrolled in a government school. The last graph (Households Generally) shows how prevalent every type of household is—for instance, only 0.6% of all households have *all children* enrolled in madrassas.

#### FIGURE 4



Source: LEAPS Population Census, 2003

*Note:* This figure shows the fraction of children enrolled (top-left) and the share of each sector in that enrollment. The figure on the top-right shows the share of madrassas, the bottom-left the share of government and the bottom-right the share of the private sector. In every figure, we show the appropriate fraction for three types of settlement—those with both a private and a public school, those with either a private or public school (including settlements with both) and those with neither a private nor a public school. These settlements were constructed through a mapping exercise in every village, and for the 125 villages in our sample, we have 253 settlements. We plot the shares against the self-reported monthly expenditures of the household. More than 95 percent of all households fall below the Rs.7,500 to Rs.10,000 cut-off.

Data Source	Madrassa Enrollment	Madrassa as Fraction of Enrolled
Census of Population, 1998		
Total	159,225	0.70%
Male	111,085	0.82%
Female	48,140	0.53%
<b>DULC</b> 1001		0.78%
PIHS 1991	151,546	[0.16%]
<b>DULC</b> 1000	170.426	0.74%
PIHS 1998	178,436	[0.089%]
DHIC 2001	176.061	0.7%
PIHS 2001	176,061	[0.093%]

## TABLE I Country-Wide Madrassa Enrollment – Different Sources

*Note:* Survey standard errors in [brackets] where applicable. The census of population covers all of Pakistan except the Federally Administered Tribal Area (FATA). Included are Punjab, Balochistan, North-West Frontier Provinces (NWFP) and Sindh, plus the federal capital Islamabad and the federally administered Northern Areas and Azad Jammu and Kashmir (AJK). The Census of Population, 1998 estimates are based on the census "long-form", which was administered on a sample basis to a large number of households. This data is representative at the district level for both rural and urban regions. The next three rows show estimates from the Pakistan Integrated Household Survey (PIHS) which is a household survey and is representative only at the provincial level for the four main provinces, which account for 97% of the country's population—Punjab, Sindh, Balochistan and NWFP.

School Type	Data Source	Attock	Faisalabad	Rahim Yar Khan
Government (%)	LEAPS	67.73	71.96	71.38
Private (%)	LEAPS	31.56	27.33	24.92
Madrassa (%)	LEAPS	0.71	0.70	3.70
	Population Census, 1998	0.50	0.49	1.03

TABLE IIENROLLED CHILDREN IN 3 DISTRICTS

Source: LEAPS, 2003. Population Census, 1998.

*Note:* LEAPS reports school type for enrolled children ages 5 – 15. Population Census reports field of education for children 5-14. LEAPS sample villages were randomly drawn from a list-frame of rural villages with at least one private school and thus are not representative of the district as a whole.

		Monthly		
		Expenditure		
	Household	Under Rs.		Settlement Has
Household Type	Head Illiterate	7500	No Land	Private School
Non-Madrassa Household	0.4469	0.9598	0.6171	0.7196
	(0.0024)	(0.0009)	(0.0023)	(0.0021)
Madrassa Household	0.5159	0.9645	0.6047	0.4852
	(0.0153)	(0.0056)	(0.0149)	(0.0152)

#### TABLE III

#### CHARACTERISTICS OF MADRASSA AND NON-MADRASSA HOUSEHOLDS

Source: LEAPS, 2003.

Note: Standard error reported in parenthesis. Households are classified as "Madrassa Households" if one or more children are currently enrolled in a madrassa. "Non-Madrassa" households have at least one child enrolled in government or private school. Monthly expenditure under Rs. 7500 accounts for 97% of households. There is no difference in means between household types when a more even expenditure categorization is used.

## **Appendix Tables**

#### TABLE A1

### ARTICLES ON MADRASSAS IN PAKISTAN MAJOR NEWSPAPERS, DECEMBER 2000 - JUNE 2004

Source	Date	Type of study	Numbers	<b>Reasons for</b>
				Madrassa
				Enrollment
L.A. Times	28	Case-Study	8,000 Madrassas	Studied Madrassa
	December 2000			was originally set up for Afghan refugees
Financial Times	6 March 2001	Interview with President Musharraf	10,000 Madrassas, 1 million students	Welfare service to the poor
L.A. Times	12 August 2001	General article	None	Welfare service to the poor
L.A. Times	19 September 2001	Case-Study	18,000 in Peshawar	Religious indoctrination
The Washington Post	20 September 2001	Case-Study	None	Religious indoctrination
The Boston Globe	4 October 2001	Case Study	11,000 Madrassas, 1 million students	Boom during Afghan war. Fills a gap due to failed government education.
Financial Times	17 October 2001	Discussion of meeting between Colin Powell and President Musharraf	10,000 Madrassas	Religious Extremism
The Philadelphia Inquirer	9 November 2001	General article	7,000 – 8,000 Madrassas 700,000 students	None
Financial Times	17 November 2001	General article and interviews	4,000 Deobandi Madrassas	Religious teaching

Source	Date	Type of study	Numbers	Reasons for
				Madrassa
				Enrollment
The Philadelphia Inquirer	25 November 2001	General article and interviews	8,000 registered + 25,000 unregistered	On tribal border areas, madrassas instill Islam and preach hatred for non-Muslims
The Boston Globe	29 November 2001	General article		Fill gap in public. education, provide religious indoctrination
L.A. Times	10 December 2001	General article and interviews	10,000 madrassas that dominate education throughout rural Pakistan	Religious indoctrination
The Philadelphia Inquirer	16 December 2001	Interviews in Pishin district	None	Religious indoctrination in radical Islam
Chicago Tribune	23 December 2001	General article and interviews	None	Fill gap in public education, private schools too expensive.
Chicago Tribune	23 December 2001		None	Overwhelmingly popular with Pakistan's poor, fill a gap in public education
The Boston Globe	25 December 2001	General article and interviews	10's of thousands, 1 million children	Humanitarian aid for poor

Source	Date	Type of study	Numbers	<b>Reasons for</b>
				Madrassa
				Enrollment
L.A. Times	3 January	General article and	5,000 madrassas	Religious
	2002	interviews		indoctrination.
				Madrassas as training
				ground for Afghan
				was with Soviet
				Union
L.A. Times	4 January	General article and	None	
	2002	interviews		
The Philadelphia	5 January	News item on	6,000 madrassas	None
Inquirer	2002	government		
Chicago Tribune	13 January	News item on	None	None
	2002	government		
The Boston	14 January	News item +	None	Religious
Globe	2002	Interview		indoctrination
Chicago Tribune	18 January	Case Study	None	Radical religious
	2002			indoctrination
L.A. Times	19 January	News Item	None	See next
	2002			
The Philadelphia	23 January	New Item	Thousands of	Explosion during the
Inquirer	2002		madrassas	1980s due to Afghan
				refugees
				Radical religious
				indoctrination
Chicago Tribune	24 January	Case Study	None	Radical Islam
	2002			
Washington Post	14 March	General article	500,000 plus children	Failed public
	2002			educational system;
				Religious studies
				Poor children +
				orphans
Boston Globe	18 March	General article	Thousands of	
	2002		madrassas	

Source	Date	Type of study	Numbers	<b>Reasons for</b>	
				Madrassa	
				Enrollment	
L.A. Times	23 March 2002	Case Study	3,700 (NWFP only)	Islamic studies based on a reactionary curriculum; service to the extremely poor; failed public educational system	
Washington Post	28 April 2002	General article + Case Study	7,000 madrassas	Built for Afghan war against Soviet Union	
L.A. Times	29 June 2002	General article	1.5 million students	Resistance to Soviet Union; Only schooling option for boys from poor families	
Chicago Tribune	30 June 2002	General article	8,000 to 10,000 Madrassas	Resistance to Soviet Union; Only schooling option for boys from poor families	
Washington Post	14 July 2002	General article and interviews	10,000 madrassas 1.5 million students Rapid growth in recent years	Resistance to Soviet Union; fighters for Kashmir; failure of public education system; social charity function	
The Times	10 August 2002	Report	1.5 million students from poor rural families	Hard-line Islamic schools	
L.A. Times	12 October 2002	Report	8,000 to 10,000 madrassas with 1.5 million students		

Source	Date	Type of study	Numbers	<b>Reasons for</b>
				Madrassa
				Enrollment
L.A. Times	2 February	Interview with		Madrassas reflect
	2003	Foreign Minister		poverty of the state.
		Mian Khursheed		Cater to poor people.
		Mehmood Kasuri		Public educational
				system has failed
Financial Times	8 February	General article and	40,000 to 50,000	None
	2003	interviews	madrassas	
L.A. Times	14 April	Report	10,000 madrassas,	Provide education for
	2003		educate 10% of all	the poor; failures in
			Pakistani students	public education
				system
Financial Times	19 August	Expert comment		Most madrassas on
	2003			border with
				Afghanistan.
				Concentrates on
				Pashtun belt.
Washington Post	2 September	Report	None	Talks about
	2003			madrassas in the
				Pashtun tribal belt
L.A. Times	5 March	Report on politics	Madrassas are not the	Madrassas are not the
	2004	regarding Musharraf	focus	focus
Washington Post	13 June	General article and	10,000 madrassas	Social safety net;
, ushington 1 oot	2004	interviews		Radical religious
				indoctrination
The Philadelphia	15 June	General article and	8,000 madrassas	Afghan refugees
Inquirer	2004	interviews		moving into Pakistan

Dataset	Year	Advantages	Disadvantages	Used for
PIHS	1991 1998 2001	Representative for 4 provinces that account for 97% of the population	Very low numbers for children enrolled in madrassas. The low numbers make it hard to study associations at the level of the household.	Representative numbers for madrassa enrollment in the 4 provinces over time.
PEIP	2000	Dataset on private schools, collected at the school level by the Federal Bureau of Statistics. Provides wealth of information on private schools, their location and enrollment.	No household level information and no information on madrassas. Age of enrolled children not available.	Size of private school enrollment. Often combined with 1998 Population Census in our analysis.
Population Census, Long Form	1998	Country wide coverage at the level of the district and region (rural/urban) excluding FATA.	Information is aggregated at the level of the district.	Numbers on country wide enrollment and geographical dispersion of madrassa enrollment in the country. Associations at the level of the district.
LEAPS Census	2003	Very recent data collected by the authors. Large number of children surveyed allows for flexibility in studying association between household attributes and schooling choice.	Very limited coverage—only 3 districts in Punjab. Limited household level information. Villages not representative of districts or country.	Presenting some recent numbers on madrassa enrollment. Associations at the level of the household.

# TABLE A2DATA SOURCE DOCUMENTATION

Estimate Definition	Madrassa as Fraction of Enrolled
ATTOCK	
Conservative	0.0033
Moderate	0.0070
Liberal	0.0108
FAISALABAD	
Conservative	0.0033
Moderate	0.0069
Liberal	0.0116
RAHIM YAR KHAN	
Conservative	0.0213
Moderate	0.0367
Liberal	0.0583
TOTAL	
Conservative	0.0081
Moderate	0.0148
Liberal	0.0236

#### TABLE A3

#### LEAPS MADRASSA ENROLLMENT ESTIMATES

Source: LEAPS, 2003.

Note: Madrassa enrollment can be determined from several variables in the LEAPS dataset. Given data-entry and field errors, different estimates of madrassa enrollment can be obtained. Throughout this paper we use the moderate estimate. The conservative and liberal estimates should be viewed only as extreme lower and upper bounds.